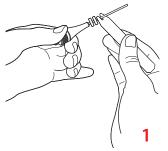
**QUICK USER GUIDE** GB



## MAP Kits

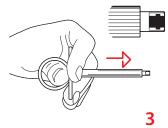
The MAP Kits (MAP System) are used in hospital environments, clinics or dental offices by qualified dental personnel. The MAP System is designed for manually placing PD™ MTA White endodontic repair material.



Place one or more silicone stops on the tip of the corresponding needle using the key.



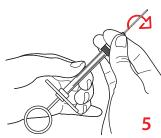
Insert a plastic plunger into the corresponding needle.



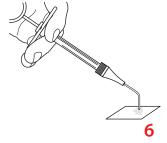
Press the piston of the MAP Syringe so that the bayonet tip appears.



Fit the plunger bayonet counter system and release the syringe piston.



Screw the head into the syringe. If a NiTi Memory Shape needle is used, adjust the shape of the needle manually to any required curvature.



Prepare the repair material on a glass tab and transfer the required quantity of material into the filling well. Thrust the tip (of the needle) into the repair material several times so that it is filled.



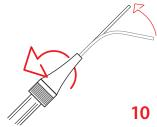
Remove excess material by sliding one silicone stop outside the end of the tip.



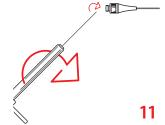
Press the syringe piston to expel the material. Fill the instrument again if necessary.



When the material has been fully placed, press the syringe piston 3× within 15 minutes after the treatment to expel the excess material.



If a NiTi Memory Shape needle is used, straight up the needle manually. Unscrew the head.



Press the syringe piston and take the plunger out of the bayonet system.

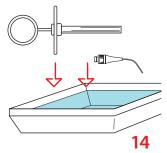


Clean the inside of the head a stiff threader dental floss like EMOFORM Triofloss or

ProxySoft 3 in1 Floss. For more detail see step number 1 of the reprocessing protocol.



Remove and discard any used or remaining silicone stops.



Clean all other parts immediatelyin order to remove any residual material.

Note: the plastic plungers must be discarded after 1 use and replaced.

## Warnings Before use:

The single-use plastic plunger must be cleaned and disinfected before use. Sterilization of reused instruments is essential before use.

## After use:

Clean inside the head within 15 min. with a stiff threader dental floss like **EMOFORM Triofloss or** ProxySoft 3 in1 Floss. If this is not done, it may be very difficult, if not impossible, to unblock and clean the device.







